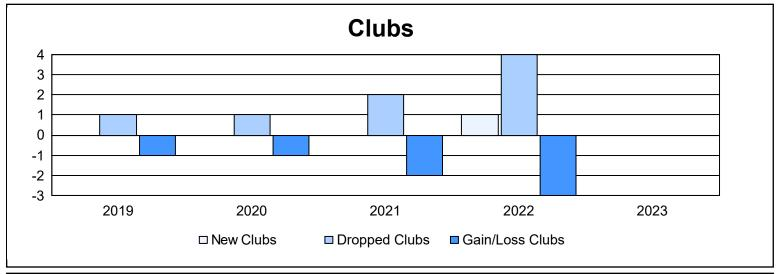
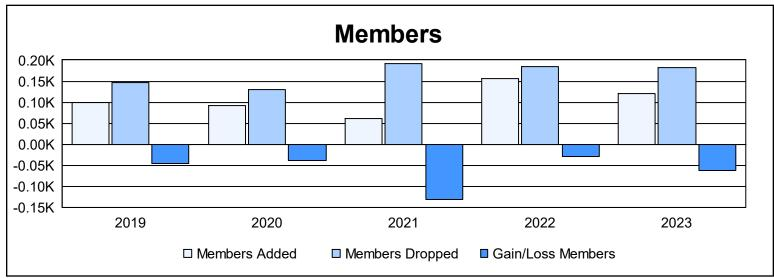
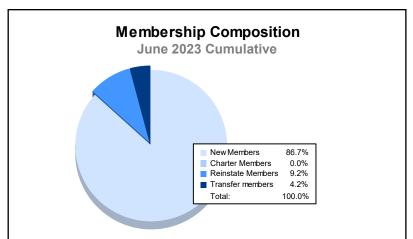
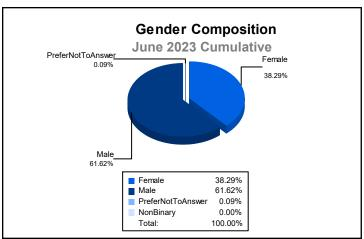
District 13 OH7 As of June 2023 Cumulative

Year	New Clubs	Dropped Clubs	Gain/ Loss Clubs	New Members	Charter Members	Reinstate Members	Transfer Members	Total Member Added	Total Members Dropped	Gain/ Loss Members
2018-2019	0	1	-1	83	0	14	3	100	146	-46
2019-2020	0	1	-1	62	1	21	8	92	130	-38
2020-2021	0	2	-2	52	1	4	4	61	192	-131
2021-2022	1	4	-3	116	32	5	2	155	184	-29
2022-2023	0	0	0	104	0	11	5	120	182	-62
Average	0	2	-1	83	7	11	4	106	167	-61









MBR0065 Page 2 of 2 5/10/2024 0:28:11PM